


Quality steel for your wooden design ideas

MOVENTO

Ordering and planning information






The MOVENTO runner system boasts an impressively wide range of applications and is suitable for use in all living areas. Its load bearing capacity of up to 70 kg and high stability make it the preferred solution for extremely wide and deep high fronted pull-outs. It makes real storage wonders out of cabinets in the kitchen, living room and hall.








Your customers open and close drawers again and again during everyday kitchen use. The MOVENTO runner system can handle these demands easily. Its stability and load bearing capacity make it ideal for wide and high pull-outs with heavy items, such as pots or pans. The 4-dimensional front adjustment options guarantee a precise gap layout.





Synchronised feather-light glide for more peace and quiet – everything in perfect harmony The synchronised feather-light glide is a special feature

The synchronised feather-light glide is a special feature of the MOVENTO runner system. The runner components run smoothly and silently – for soft and effortless opening and closing. Low-friction cylindrical nylon rollers ensure an optimal weight distribution.



Innovative technology for greater quality of motion – simple, soft and effortless

Your customers will appreciate the enhanced ease of use of MOVENTO; when the drawer is opened, the runner profile immediately transitions to the feather-light glide. And thanks to the BLUMOTION soft-close mechanism, it closes again just as softly and effortlessly – even when heavy pull-outs receive a forceful push.



High stability for a greater load bearing capacity – more than a match for all requirements

MOVENTO boasts excellent stability and a high load bearing capacity. Thanks to its superb sag values, the runner system is ideal for applications near to the floor, too. This makes the full extension with 40 kg and 70 kg load bearing classes the first choice for all living areas, even when you are using wide, high and deep pull-outs.



Motion technologies for **MOVENTO**

MOVENTO can be implemented with 3 motion technologies by Blum – you decide which one best meets your requirements. Adaptive soft-close BLUMOTION ensures that your wooden drawers close softly and effortlessly; they seem to open by themselves with the SERVO-DRIVE electrical opening support system. TIP-ON BLUMOTION combines a mechanical opening support system with a soft-close mechanism.


BLUMOTION

by Blun

SERVO-DRIVE

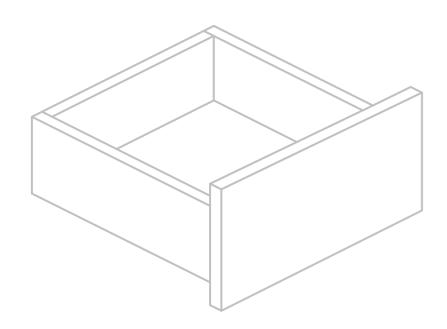
by Blum

TIP-ON BLUMOTION by Blum

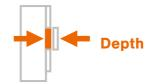


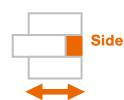
4 dimensions for greater precision

With MOVENTO, you can adjust the height, tilt and depth of the front and also modify it at the sides. And you can benefit from optional depth adjustment on furniture with inset fronts. There is no need to alter the drawer and you get a precise gap layout quickly, easily and without tools.














Support every step of the way

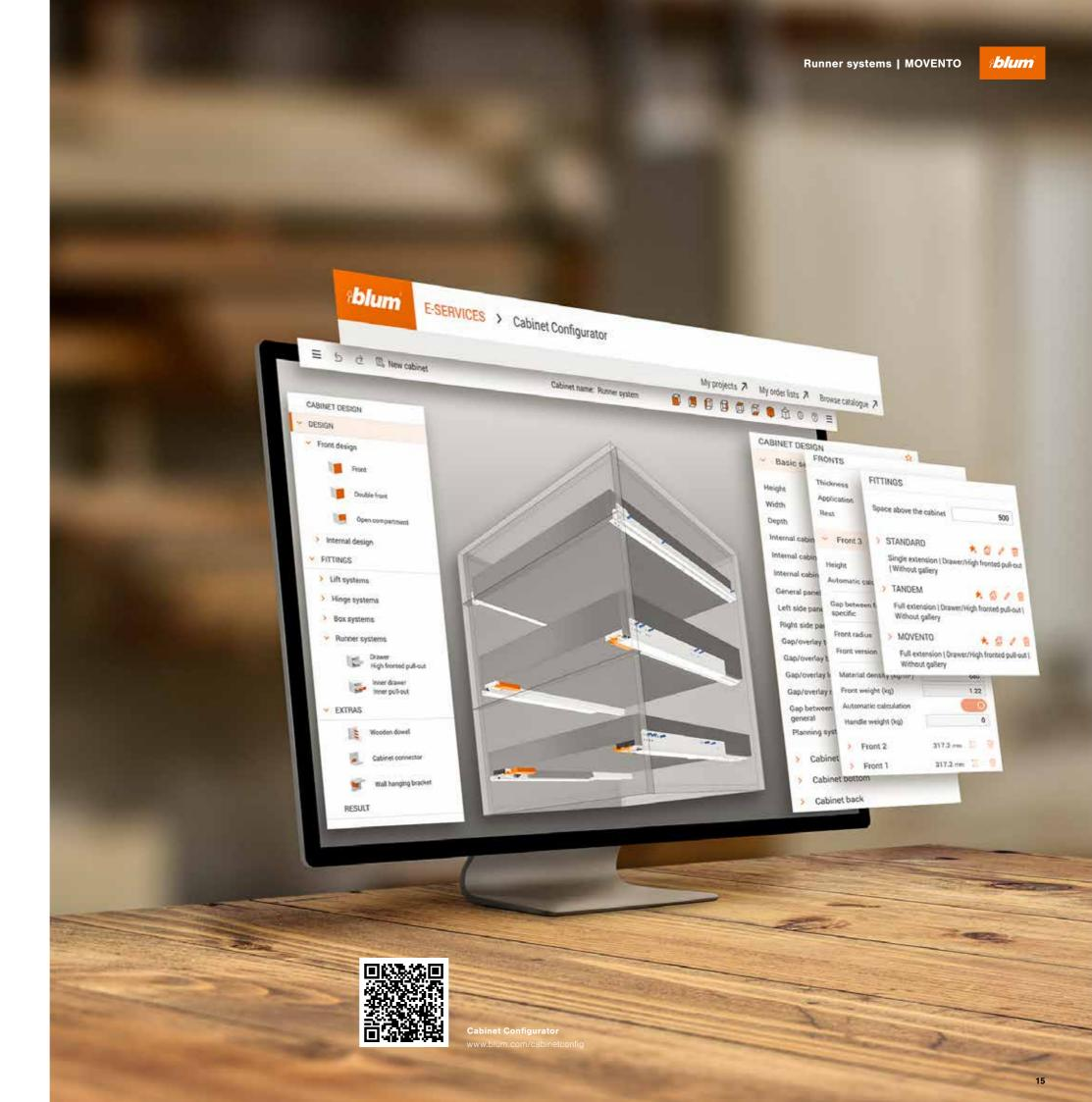
For MOVENTO, we also offer services and assembly devices for all your everyday work. For instance, the MINIPRESS P drilling and insertion machine with EASYSTICK assists with all vertical and horizontal drilling operations. The drilling template for distance bumpers, the universal drilling template, the front gap template for MOVENTO and the rod and marking templates all ensure that assembly is quick, easy and precise. Thanks to the EASY ASSEMBLY app, 4-dimensional adjustment of the front takes no time at all.



EASY ASSEMBLY app www.blum.com/eaapp









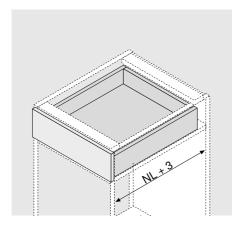


760H/766H - drawer/inner drawer


Ablum

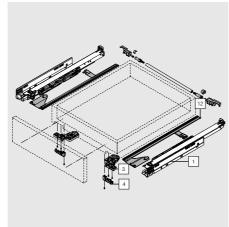


- Concealed full extension
- Includes integrated, switchable BLUMOTION S for soft and effortless closing, and can be combined with SERVO-DRIVE or TIP-ON BLUMOTION
- Synchronised feather-light glide
- BLUMATIC self-closing feature
- Tool-free side, height and tilt adjustment
- Optional tool-free depth adjustment
- Built-in width and depth tolerance compensation



Ordering information





2	Locking device left/right		
	Material	Nylon/steel	
	Colour	Orange	
	Left/right must be ordered separately		T51.7601

4	Depth adjustment left/right (optional)			
	Material	Nylon		
	Colour	RAL 7037 dust grey		
	Left/right must be ordered separately		298.7601	
1 3	Only for inset applications for MOVENTO with BLUMOTION. Integrated SERVO-DRIVE bumper.			

NL Nominal length

760H/766H - drawer/inner drawer

Accessories

12	Side stabiliser set	
***	For KB 1400 mm for cutting to size	
	For NL up to (mm)	
6	400	ZS7M400MU
	600	ZS7M600MU
	Shaft cutting dimensions: Internal cabinet width (LW) - 315 mm	
	Gear rack cutting: NL + 10 mm	

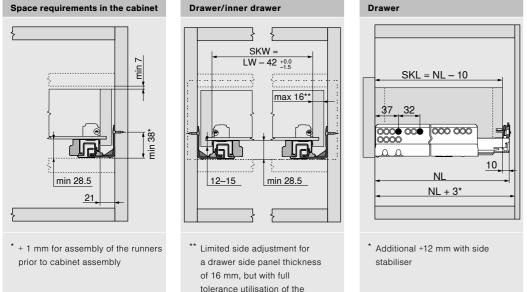
NL Nominal length

ıblum

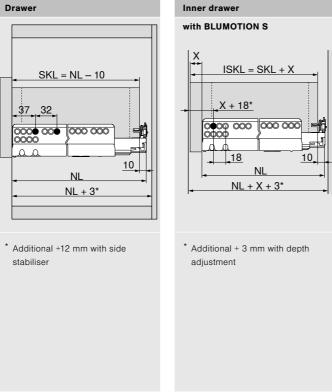
760H/766H - drawer/inner drawer

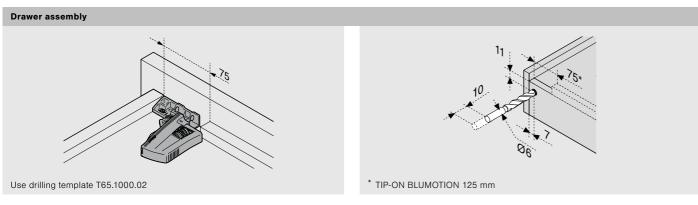
Planning

iblum



internal drawer width






ISKL Inner drawer length
LW Internal cabinet width

NL Nominal length SKL Drawer depth

SKW Internal drawer width

X Front thickness

Accessories







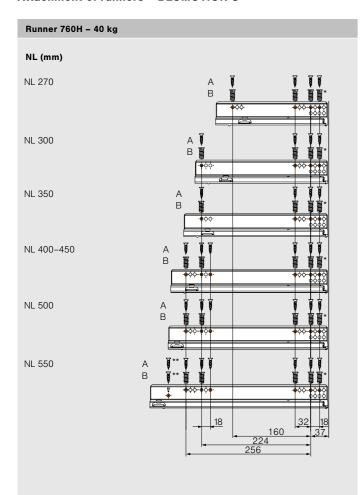
LW Internal cabinet width

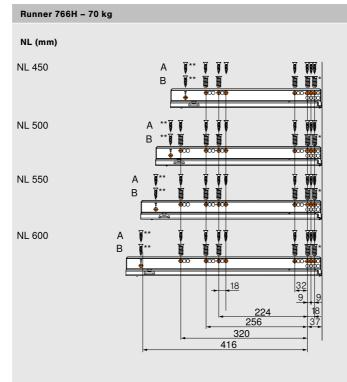
NL Nominal length

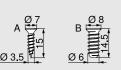
You can find further technical information on the Pull-out shelf lock in the Pull-out shelf lock brochure.

iblum

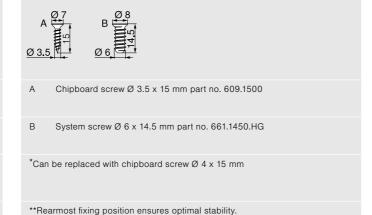
Attachment of runners - BLUMOTION S







- Chipboard screw Ø 3.5 x 15 mm part no. 609.1500
- B System screw Ø 6 x 14.5 mm part no. 661.1450.HG
- *Can be replaced with chipboard screw Ø 4 x 15 mm
- $\ensuremath{^{\star\star}}\ensuremath{\text{Rearmost}}$ fixing position ensures optimal stability.

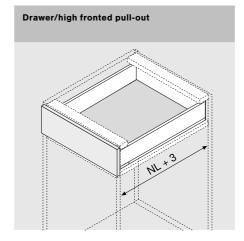


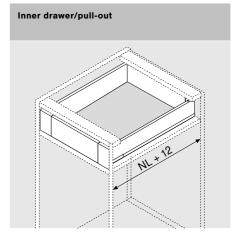
NL Nominal length

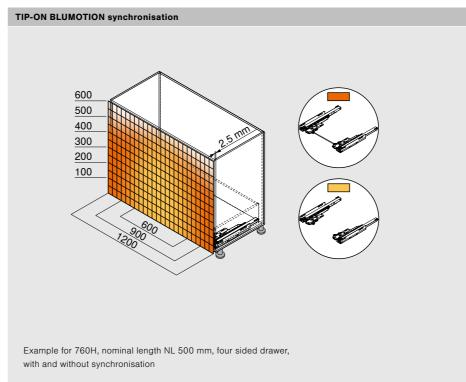
TIP-ON BLUMOTION



- TIP-ON mechanical opening support system combined with BLUMOTION for soft and effortless closing
- Dynamic carrying capacity of 40 kg and 70 kg
- Synchronised feather-light glide
- Small minimum front gap of just 2.5 mm
- Extensive trigger range
- Synchronisation with internal cabinet width of 314 mm or
- 4-dimensional front adjustment option







An extensive trigger range is achieved even with a small minimum front gap of 2.5 mm. To achieve optimal function and to extend the trigger range, we recommend using a synchronisation linkage for all applications.

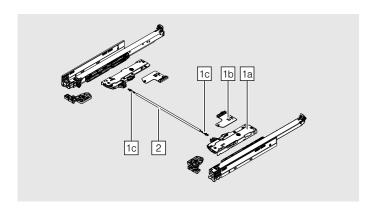
With synchronisation Without synchronisation

23

- LW Internal cabinet width
- NL Nominal length

Ablum

TIP-ON BLUMOTION

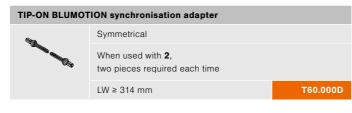


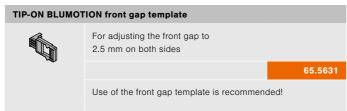
Make the right calculations for your TIP-ON BLUMOTION unit using the product configurator: www.blum.com/configurator

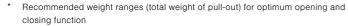
TIP-ON BLUMOTION set Consisting of: **1a** | 2 x TIP-ON BLUMOTION unit **1b** | 2 x TIP-ON BLUMOTION latch 1c | 2 x synchronisation adapter NL (mm) Unit Weight (kg)* 270-320 S0 ≤ 10 T60L7040 S1 > 10-20 T60L7140 350-750 L1** ≤ 20 T60L7340 L3** 15-40 T60L7540 L5*** 35-70 T60L7570



Accessories





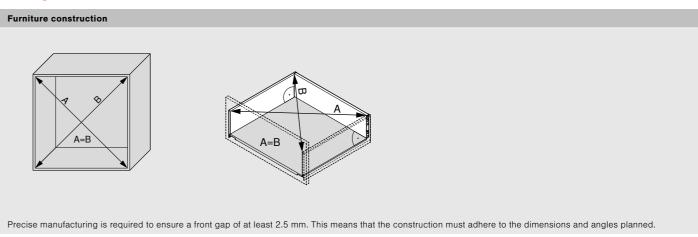


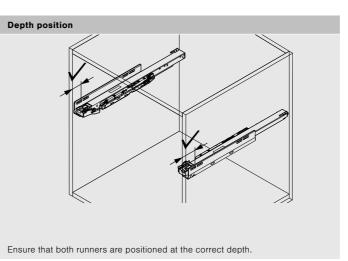
- ** Can only be combined with 40 kg runner (760H)
- *** Can only be combined with 70 kg runner (766H)


TIP-ON BLUMOTION

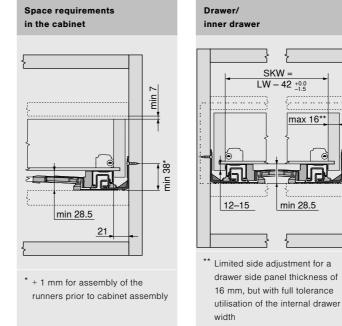
Planning

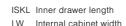
blum

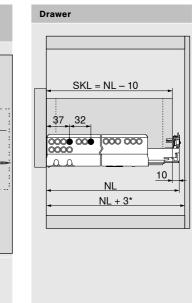


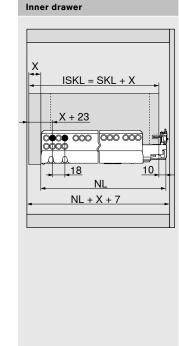












- LW Internal cabinet width
- NL Nominal length SKL Drawer depth

12–15

SKW =

LW - 42 +0.0 -1.5

max 16**

min 28.5

SKW Internal drawer width X Front thickness

NL Nominal length

LW Internal cabinet width

24

Houzz PRO:
Blum Australia

Instagram:
@blumaustralia, #blumaustralia

f Facebook: facebook.com/blumaustralia

Android App on Google Play: Easy Assembly App

Available on the App Store:
Easy Assembly App

Tag Us: #blumaustralia

Blum Showrooms Sydney (Head Office)

10 Blackbird Close Len Waters Estate NSW 2170 Ph: 02 9612 5400

Adelaide

179 Railway Terrace Mile End SA 5031 Ph: 08 8118 6070

Brisbane

6/39-45 Compton Road Underwood QLD 4119 Ph: 07 3135 9490

Melbourne

245 Ferntree Gully Road Mount Waverley VIC 3149 Ph: 03 9982 1720

Perth

3/425 Scarborough Beach Road Osborne Park WA 6017 Ph: 08 6467 0110

Blum Australia Pty Ltd

PO BOX 1615 Green Valley, NSW, 2168 Australia

Toll Free: 1800 179 186 E-mail: info.au@blum.com

blum com







